





Project: _ TYPE:

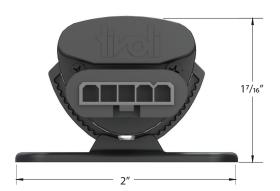
- RGB+W Cove light with dedicated white chip ranging from 27K 60K
- DMX with RDM (Remote Device Management) or DMX with Auto Addressable feature
- Self-Ballasted (100-277V AC)
- Up to 450 lumens/ft (CCT dependent)
- Maximum Run up to 120'
- Flexible connectors accommodate curved applications
- Adjustable mounting bracket for desired angle
- For Dry/Damp location
- **IP54** Rating
- 5 Year warranty

Dimensions

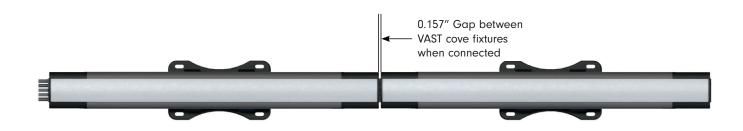






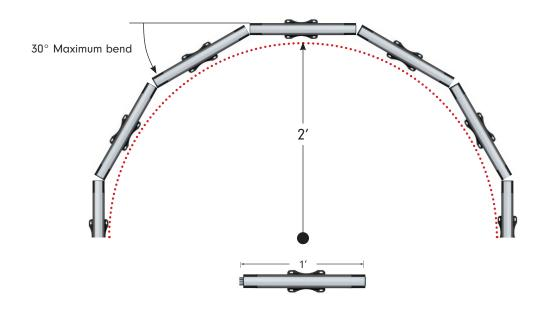


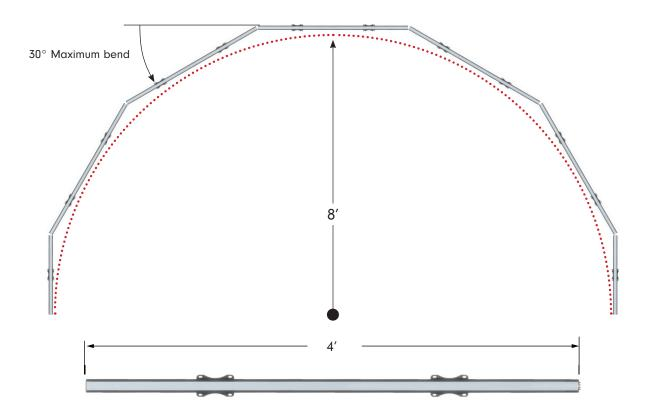






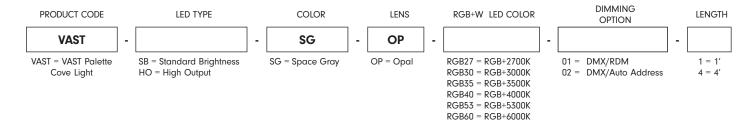
Radius Bend







Order Specification Guide



Specifications

Output (High Output - HO) - 1' Unit							
White 3000K Lumens (Im/ft) White Chip Only	1066						
RGB Lumens (Im/ft) Red, Green and Blue Only	254						
Red Lumens (Im/ft)	70.6						
Blue Lumens (Im/ft)	39.2						
Green Lumens (Im/ft)	172						
Efficacy (3000K)	88.83						
LED							
Beam Angle	115°						
CRI (3500K)	94						
Electrical							
Control	DMX5 512 (Resoultion: 1 pixel/unit), RDM (Programable Resultion: 1 pixel/6", 12", 24", 48")						
Input Voltage	100-277V AC 50/60Hz						
Power Consumption (W/unit)	1': 6W (SB), 12W (HO)	4': 24W (SB), 48W (HO)					
Maximum Electrical Run	120' (SB), 60' (HO)						
Physical							
Mounting	Surface Mount with adjustable clip						
Operating Temperature	-4°F~149°F (-20°C~65°C)						
Storage Temperature	-13°F~158°F (-25°C~70°C)						
Certification and Testing							
Certification	cULus, CE, RoHS						
Rated Life	>60,000 hrs. @ 25°C						
Environment	Dry/Damp Location						
IP Rating	IP54						
Warranty	5 Years						



Accessories



VAST-T-CONN-XLR-3T Connector for DMX XLR connection to controller



VAST-T-CONN-SIGT Connector 7' Power Cable and 7' 0-10V Signal Cable



JUMPER-XLR3P-X
Jumper Cable 3-PIN XLR
X = 5, 10, 25 (lengths in ft)



VAST-JUMPER-5P-XX = 1 (1'), 5 (5')
Jumper, 5-Pin Connection



DMX3-CAT5-ADPTRDMX Adapter
3-pin XLR Female to RJ45



VAST-BAFL-1 Black Vast baffle 1' length



NTG-SWI-16PT
NETGEAR 16-Port Gigabit Ethernet
Unmanaged Switch



VAST-5P-EC 5-Pin End Cap



ARTNET-L-X-512

X = 8, 16 (ports)
8 or 16 port universe Artnet to DMX interface, 16 port 8192 DMX channels
8 port 4096 DMX channels (Online only)



NTG-SWI-8PT
NETGEAR 8-Port Gigabit Ethernet
Unmanaged Switch



DMX-SPLT-8 DMX Splitter 8 ports of DMX 512, RJ45 and 3-pin hardwire connection

Note: If the number of DMX fixtures exceed 32 units, a DMX Splitter is required. A DMX splitter mainly splits and duplicates an incoming DMX signal into several DMX output signals. Each output signal is basically the same. At the same time, the DMX splitter amplifies the signal to ensure the signal strength.

Controls & Software



TVOQ-1-WH16 DMX channel, 16 scene, 4 zone, glass touch screen



Touchscree

TVOQ-10-XX-7 XX = BK (Black), WH (White) 1024 DMX channel, 500 scene, 10 zone, glass touch screen





TVOQ-2-BK512 DMX channel, 99 scene,
1 zone, glass touch screen



ARTNET-S-8-512 8 port universe Artnet to DMX interface, 4096 DMX channels (Online or Offline option)





 Cue^{TM} and $Cue^{Pro^{TM}}$ softwares are specifically designed for the TivoCUETM in-wall DMX controls and includes an array of tools required by the latest DMX lighting fixtures. Intuitive, with easy-to-use effects that can be dropped into timelines, and multi-zone synchronization capabilities allow you to program a project effortlessly.



Key & Software Levels



MADRIX KEY

A USB dongle unlocks the software's full output. You can freely switch between different PCs as it is not bound to a specific one. It only needs to be activated online once.

MADRIX 5 LICENSE UPGRADES

You can easily upgrade your MADRIX 5 KEY to any higher license at any time, increasing the available output.

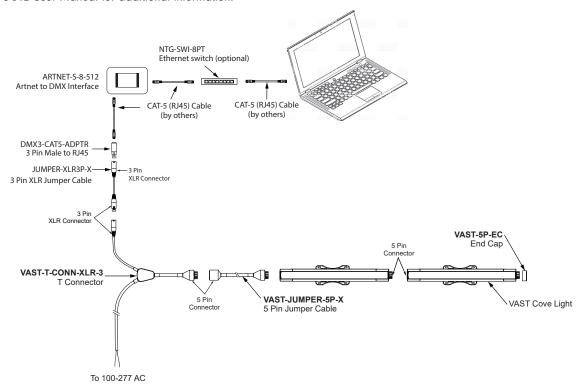
MADRIX 5 Key & Software Cat No	MDRX-LC-5S	MDRX-LC-5E	MDRX-LC-5B	MDRX-LC-5P	MDRX-LC-5U	MDRX-LC-5M
Level	START	ENTRY	BASIC	PROFESSIONAL	ULTIMATE	MAXIMUM
DMX-Based Output						
DMX Channels	1,024	4,096	16,384	65,536	262,144	1,048,576
DMX Universe Example	2	8	32	128	512	2,048
RGB Voxels Example	341	1,365	5,461	21,845	87,381	349,525
DVI-Based Output						
DVI Voxels	4,096	16,384	262,144	1,048,576	2,097,152	2,097,152
Render Resolution Example	64 X 64 PIXELS	128 X 128 PIXELS	512 X 512 PIXELS	1,024 X 1,024 PIXELS	2,048 X 1,024 PIXELS	2,048 X 1,024 PIXELS



Wiring Diagram - Offline

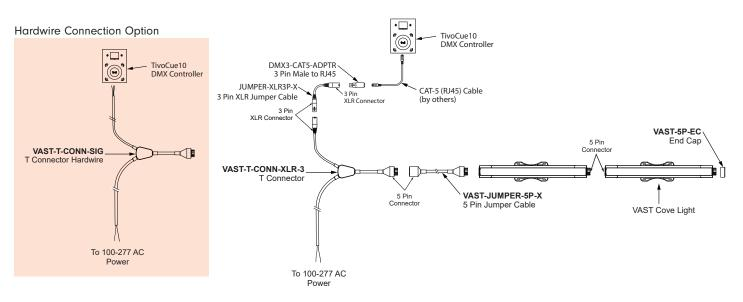
ARNET-S (Stand Alone)

Programmed via MADRIX software and recorded directly to an ARTNET-S interface for media applications and performance. This is a standalone feature with no need for network support by software (MADRIX) once recorded to the interface (ARNET-S). Please refer to ARTNET-S-8-512 User Manual for additional information.



TivoCUE (Stand Alone)

Programmed via CUE software and recorded to a MicroSD card for data transfer into TivoCUE control. This is a stand-alone feature with no need for network support by software (CUE PRO) once recorded and transfered to in-wall DMX control hardware (TivoCUE). Please refer to TivoCue 10 User Manual for additional information.



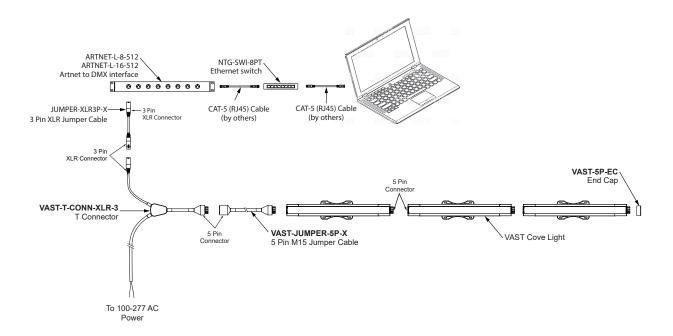
Tivoli, LLC. Reserves the right to modify this specification without prior notice.



Wiring Diagram - Online

LIVE CONFIGURATION

This is a live control performance setup. Widely used for concerts or performance-based manipulation. Use of a live network is necessary for communication between MADRIX software and fixture.



Tivoli Technical Support

DMX projects can be difficult to setup and program when dealing with software and fixtures once you are on site. Tivoli offers technical support from initial contact up to installation and setup if needed. Please contact your local sales rep for pricing and provide details of desired technical support level for your project.



In-House Customer Support

sales@tivoliusa.com 714-957-6101 (Engineering Tech Support) **On-Site Live Support | Commission**